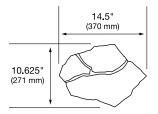
# ARBEL® STONE / MEGA-ARBEL® STONE

Pattern

## Arbel Stone or Mega-Arbel Stone

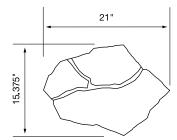
Use Arbel Stone or Mega-Arbel Stone.

#### ARBEL STONE



HEIGHT = 3.125" (80 mm)

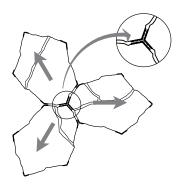
#### MEGA-ARBEL STONE



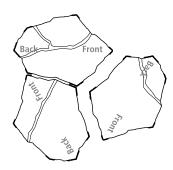
HEIGHT = 3.125" (80 mm)

### LAYING GUIDE

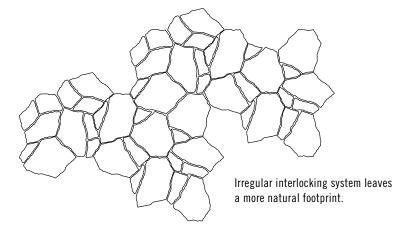
Before you start, familiarize yourself with Arbel Pavers. Begin by placing 3 pavers together to form a cloverleaf.

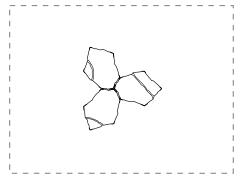


A set of 3 pavers forming a cloverleaf



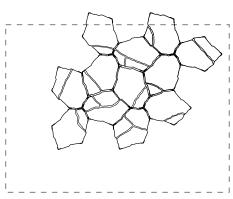
To make the installation easier, the front of the paver should point to the back of the other paver.





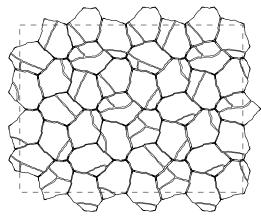
STEP ONE

Begin by laying 3 pavers at the center of the surface to be covered.



STEP TW0

Add more sets of cloverleafs to fill in the surface to be covered.



STEP THREE

Complete the balance of the surface to be covered with single pavers.



BE PREPARED FOR COMPANY™